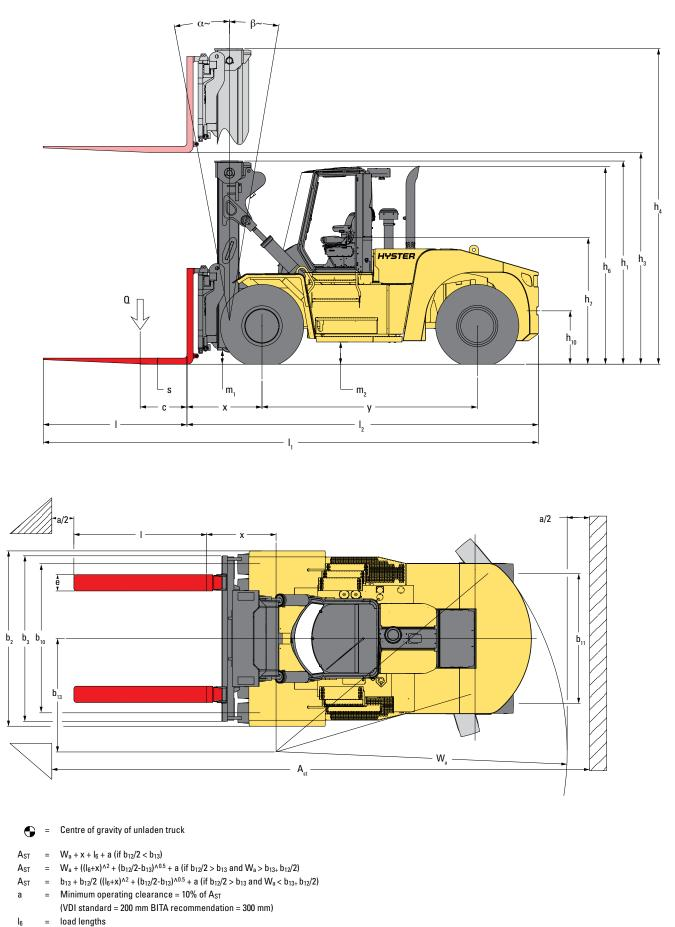




H25-32XD SERIES TECHNICAL GUIDE

WWW.HYSTER.COM





 $b_{12} = load width$



7	1-1 Man	nufacturer		HYSTER	HYSTER
ENER/	1-2 Mod	del designation		H25XDS9; H25XD12	H28XD12; H30-32XD(S)12
8	1-3 Powe	vertrain / drivetrain		Diesel	Diesel

	7-1	Engine manufacturer / model		Cummins / QSB 6.7	Cummins / QSB 6.7
	7-1A	EPA / CE compliance		Stage IIIA	Stage IIIA
	7-2	Engine power output according to ISO 1585	kW	184	184
	7-2-1	Engine power output - Peak	kW	201	201
ENGINE	7-3	Rated speed	min ⁻¹	2,200	2,200
ENG	7-3-1	Engine torque @rpm (1/min)	Nm/min ⁻¹	990 @ 1,500	990 @ 1,500
	7-4	Number of cylinders / displacement	# / cm ³	6 / 6,690	6 / 6,690
	7-8	Alternator output	Amps	120	120
	7-9	Electrical system voltage	V	24	24
	7-10	Battery voltage, rated capacity	V / Ah	24 / 102	24 / 102

8-1	Drive control / Transmission		Type / #	Torque Converter	Torque Converter
8-2	Transmission manufacturer / type		Type / #	ZF - 5WG211	ZF - 5WG211
 8-4	Transmission speeds forward / backward		#	5/3	5/3
8-5	Coupling		Туре	Torque Converter	Torque Converter
8-6	Wheel drive / drive axle manufacturer / type		Type / #	Axle Tech PRLC1794W4H	Axle Tech PRC3806W4H
8-11	Service brake		Туре	Oil immersed disc	Oil immersed disc
8-12	Parking brake		Туре	Dry disc on drive axle	Dry disc on drive axle

	10-1	Operating pressure for attachments	bar	225
	10-2	Oil volume for attachments	l/m	100
ŝ	10-3	Hydraulic tank capacity	I	237
Σ	10-4	Fuel tank capacity	I	364
	10-5	Steering design		Hydraulic power steering
	10-8	Towing coupling, model / type		Yes / Pin

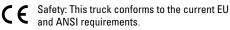
NOTES:

Specifications are affected by the condition of the vehicle and how it is equipped, as well as the nature and condition of the operating area. Inform your dealer of the nature and condition of the intended operating area when purchasing your Hyster[®] truck.

- (1) Unladen with new tyres
- (2) Bottom of forks
- (3) Full suspension seat in depressed position
- (4) Length without carriage(5) Forks in alternative position
- (6) Distance centre truck to centre of internal turning radius
- (7) Gradeability figures are provided for comparison of tractive performance, but are not intended to endorse the operation of vehicle on the stated inclines.
 - Follow instructions in the operating manual regarding operation on inclines.
- All capacities are according to EN1551.

MAST TABLE:

(#) Note: Carriage with ZERO IN-TO-IN forkpositioning not recommended in combination with liftheights above 6200 mm



NOTICE:

Care must be exercised when handling elevated loads. Operators must be trained and must read, understand and follow the instructions contained in the Operating Manual.

All values are nominal values and they are subject to tolerances. For further information, please contact the manufacturer.

Hyster products are subject to change without notice.

Lift trucks illustrated may feature optional equipment. Values may vary with alternative configurations.

CERTIFICATION: Hyster lift trucks meet the design and construction requirements of B56.1-1969, per OSHA Section 1910.178(a)(2), and also comply with the B56.1 revision in effect at time of manufacture. Certification of compliance with the applicable ANSI standards appears on the lift truck. Performance specifications are for a truck equipped as described under Standard Equipment on this Technical Guide. Performance specifications are affected by the condition of the vehicle and how it is equipped, as well as by the nature, condition of the operating area, proper service and maintenance of the vehicle. If these specifications are critical, the proposed application should be discussed with your dealer.

NOTE: Specifications, unless otherwise listed, are for a standard truck without optional equipment.

Specification data is based on VDI 2198.



H25XDS9 / H25XD12 / H28XD12 SPECIFICATIONS

			1		111/0		111/0	TED	111/0	
	1-1	Manufacturer			HYS		HYS		HYST	
	1-2	Model designation			H25>		H25>		H28X	
_	1-3	Powertrain / drivetrain			Die		Die		Dies	
GENERAL	1-4	Operator type			Sea		Sea		Seat	
GE	1-5	Load capacity at load center, nominal	Q	kg		000	25,0	000	28,000	
	1-6	Load center distance	С	mm	90	00	1,2	00	1,200	
	1-8	Load distance	х	mm	1,189		1,189		1,274	
	1-9	Wheelbase	у	mm	3,655		4,315		4,31	15
	2-1	Service weight		kg	37,	985	38,456		45,6	516
Ĭ	2-2	Axle loading with load, front / rear		kg	58,534	4,451	58,205	5,250	67,530	6,086
	2-3	Axle loading without load, front / rear		kg	19,245	18,739	19,364	19,091	23,476	22,139
	3-1	Tyre type			Pneu	matic	Pneur	matic	Pneum	natic
	3-2	Tyre size, front			14.00 -	24 28PR	14.00 - 2	24 28PR	16.00 - 2	25 32PR
ELS	3-3	Tyre size, rear			14.00 -	24 28PR	14.00 - 2	24 28PR	16.00 - 2	25 32PR
WHEELS	3-5	Wheels, number front / rear (x = driven wheels)			x 4	/ 2	x 4	/ 2	x 4 /	/ 2
	3-6	Tread, front	b10	mm	2,2	279	2,2	79	2,42	24
	3-7	Tread, rear	b ₁₁	mm	2,3	81	2,3	81	2,33	38
	4-1	Mast tilt, forward / backward	α/β	deg	6° /		6° /		6° / 1	
	4-2	Height, mast lowered (1)	h ₁	mm	4,0		4,0		4,22	
	4-3	Free lift	h ₂	mm)	.,-		0	
	4-4	Lift (2)	h ₃	mm	4,2		4,2		4,26	
	4-5	Height, mast extended	h ₄	mm	6,2				6,35	
	4-7	Cab height (open cab)	h ₆	mm	3,3		6,231 3,399		3,49	
	4-7-1	Height of overhead guard (closed cab)	h ₆	mm	3,4				3,52	
	4-7-2	Height of overhead guard (closed cab w/ airco)	h ₆	mm	3,426		3,426 3,426		3,52	
	4-7-3	Height of overhead guard (closed cab w/ strobe light)	h ₆	mm	3,523		3,523		3,619	
	4-7-4	Height of overhead guard (closed cab w/ work lights)	h ₆	mm	3,575		3,575		3,671	
	4-7-5	Height of overhead guard (closed cab w/ airco & strobe light)	h ₆	mm	3,553		3,553		3,649	
	4-8	Seat height relating to SIP (3)	h ₇	mm	2,193		2,193		2,292	
	4-12	Coupling height	h ₁₀	mm	935		935		1,03	31
	4-19	Overall length	l ₁	mm	8,321		8,321		9,06	66
S	4-20	Length to face of forks (4)	l ₂	mm	5,8	81	5,8	81	6,62	26
DISN:	4-21	Overall width	b ₂	mm	3,2	220	3,2	20	3,430	
DIMENSIONS	4-22	Fork dimensions ISO 2331	s/e/l	mm	105 / 28	0 / 2,440	105 / 280) / 2,440	105 / 300) / 2,440
	4-23	Fork carriage type			Dual Functio Fork Pos Hook	n - Sideshift sitioning type	Dual Function - Sideshift Fork Positioning Hook type		Dual Function - Sideshift Fork Positioning Hook type	
	4-24	Fork carriage width	b ₃	mm	3,0		3,0		3,20	
	4-25	Distance over fork arms, minimum / maximum	b ₅	mm	1,430	2,970	1,430	2,970	1,480	3,140
	4-25-1	Distance over fork arms, minimum / maximum (5)	b ₅	mm	880	2,420	880	2,420	930	2,590
	4-30	Sideshift @ width over forks	b ₈	mm	+/-385	2,200	+/-385	2,200	+/-415	2,310
	4-31	Ground clearance, laden, below mast	m1	mm	21	19	21	9	22	7
	4-32	Ground clearance, centre of wheelbase	m ₂	mm	4()6	40	06	50	2
	4-33	Load dimension $b_{12} \times I_6$ crossways		mm	2,400	2,400	2,400	2,400	2,400	2,400
	4-34-1-2	Aisle width, without operating clearance	Ast	mm	8,9	15	9,7	74	9,85	59
	4-34-1-2	Aisle width, with 200 mm operating clearance	Ast	mm	9,1	15	9,9	74	10,0	159
	4-34-1-3	Aisle width, with 10% operating clearance	Ast	mm	9,8	807	10,7	751	10,8	345
	4-35	Outside turning radius	Wa	mm		326	6,1		6,18	
	4-36	Internal turning radius (6)	b ₁₃	mm)40	2,5		2,58	
	5-1	Travel speed, with / without load		km/h	25	25	25	25	25	25
	5-2	Lifting speed, with / without load backwards		m/s	0.33	0.35	0.33	0.35	0.27	0.29
يبر	5-2-1	Lifting speed, with 70% load		m/s		34	0.3		0.2	
ANG	5-3	Lowering speed with / without load		m/s	0.50	0.50	0.50	0.50	0.50	0.50
		Drawbar pull - 1.6 km/h 1 mph, with / without load		kΝ	196	201	196	201	198	203
요	5-5					040	000	243	240	245
PERFORMANCE	5-5-1	Drawbar pull - stall, with / without load		kN	238	243	238		240	
PERFO	5-5-1 5-7	Gradeability - 1.6 km/h 1 mph, with / without load (7)		%	34	34	33	35	28	35
PERFO	5-5-1				34 42			35 35		35 35

(1) Unladen with new tyres

(2) Bottom of forks

(3) Full suspension seat in depressed position

(4) Length without carriage

(5) Forks in alternative position

(6) Distance centre truck to centre of internal turning radius

(7) Gradeability figures are provided for comparison of tractive performance, but are not intended to endorse the operation of vehicle on the stated inclines. Follow instructions in the operating manual regarding operation on inclines.

H30XD9 / H30XD12 / H32XD9 / H32XD12 SPECIFICATIONS <



	1-1	Manufacturer			HYS	TER	HYS	TER	HYS	TER	HYS	TER	
	1-2	Model designation			H30>	KD9	H30X	D12	H32	2D9	H32X	(D12	
	1-3	Powertrain / drivetrain			Die	sel	Die	sel	Die	sel	Die	sel	
RAL	1-4	Operator type			Sea	ted	Sea	ted	Sea	ted	Sea	ted	
GENERAL	1-5	Load capacity at load center, nominal	Q	kg	29,7	'00	30,0	000	31,9	950	32,0	000	
	1-6	Load center distance	с	mm	90	0	1,2	00	90	10	1,2	00	
	1-8	Load distance	х	mm	1,2	74	1,2	74	1,274		1,274		
	1-9	Wheelbase	v	mm	3,9	35	4,3	15	3,9	35	4,8	25	
	2-1	Service weight	ľ.	kg	45,3		46,2	262	45,9		45,8		
۲.	2-2	Axle loading with load, front / rear		kg	69,549	5,477	70,740	5,522	73,096	4,789	71,898	5,970	
	2-3	Axle loading without load, front / rear		kg	23,440	21,885	23,540	22,723	23,495	22,441	23,490	22,378	
	3-1	Tyre type		5	Pneur		Pneur		Pneur		Pneur		
	3-2	Tyre size, front			16.00 - 2	5 32PR	16.00 - 2		16.00 - 2		16.00 - 2		
S	3-3	Tyre size, rear			16.00 - 2		16.00 - 2		16.00 - 2		16.00 - 2		
WHEELS	3-5	Wheels, number front / rear (x = driven wheels)			x 4		x 4		x 4		x 4		
	3-6	Tread, front	b ₁₀	mm	2,4		2,4		2,4		2,4		
	3-7	Tread, rear	b ₁₁	mm	2,3		2,3		2,3		2,3		
	4-1	Mast tilt, forward / backward	α/β	deg	6° /		6° /		6° /		6° /		
	4-2	Height, mast lowered (1)	h ₁	mm	4,2		4,2		4,2		4,2	_	
	4-3	Free lift	h ₂	mm	0		.,_		.,_		.,_		
	4-4	Lift (2)	h ₃	mm	4,2		4,2		4,2		4,2		
	4-5	Height, mast extended	h4	mm	6,3		6,3		6,3		6,3		
	4-7	Cab height (open cab)	h ₆	mm	3,4		3,4		3,4		3,4		
	4-7-1	Height of overhead guard (closed cab)	h ₆	mm	3,5		3,5		3,5		3,5		
	4-7-2	Height of overhead guard (closed cab w/ airco)	h ₆	mm	3,5		3,5		3,5		3,5		
	4-7-3	Height of overhead guard (closed cab w/ strobe light)	h ₆	mm	3,6		3,6		3,6		3,6		
	4-7-4	Height of overhead guard (closed cab w/ work lights)	h ₆	mm	3,671		3,671		3,671		3,671		
	4-7-5	Height of overhead guard (closed cab w/ airco & strobe light)	h ₆	mm		3,649		3,649		3,649		3,649	
	4-8	Seat height relating to SIP (3)	h ₇	mm		2,292		92	2,292		2,2		
	4-12	Coupling height	h ₁₀	mm	1,031		1,0		1,0		1,0		
	4-19	Overall length	1	mm	8,6		9,0		8,686		9,5		
SN	4-20	Length to face of forks (4)	I ₂	mm	6,2		6,6		6,2		7,1		
DISN	4-21	Overall width	b ₂	mm	3,4		3,4		3,4		3,4		
DIMENSIONS	4-22	Fork dimensions ISO 2331	s/e/l	mm	105 / 300) / 2,440	105 / 300) / 2,440	105 / 300) / 2,440	105 / 300		
	4-23	Fork carriage type			Dual Function Fork Pos	n - Sideshift itioning	Dual Functio Fork Pos	n - Sideshift itioning	Dual Functio Fork Pos	n - Sideshift itioning	Dual Functio Fork Pos	n - Sideshift itioning	
	4-24	Fork carriage width	b ₃	mm	Hook 3,2		Hook 3,2		Hook 3,2		Hook 3,2		
	4-25	Distance over fork arms, minimum / maximum	b5	mm	1,480	3,140	1,480	3,140	1,480	3,140	1,480	3,140	
	4-25-1	Distance over fork arms, minimum / maximum (5)	b5	mm	930	2,590	930	2,590	930	2,590	930	2,590	
	4-30	Sideshift @ width over forks	b ₈	mm	+/-415	2,310	+/-415	2,310	+/-415	2,310	+/-415	2,310	
		Ground clearance, laden, below mast	m ₁	mm	22		22		22		22		
	4-32	Ground clearance, centre of wheelbase	m ₂	mm	50		50		50		50		
	4-33	Load dimension $b_{12} \times I_6$ crossways		mm	2,400	2,400	2,400	2,400	2,400	2,400	2,400	2,400	
		Aisle width, without operating clearance	Ast	mm	9,3		9,8		9,3		10,5		
		Aisle width, with 200 mm operating clearance	Ast	mm	9,5	65	10,0)59	9,5	65	10,7		
	4-34-1-3	Aisle width, with 10% operating clearance	Ast	mm	10,3	102	10,8	345	10,3	302	11,5	574	
	4-35	Outside turning radius	Wa	mm	5,6	91	6,1	85	5,6	91	6,8	48	
	4-36	Internal turning radius (6)	b ₁₃	mm	2,2	73	2,5	89	2,2	73	3,0	13	
	5-1	Travel speed, with / without load		km/h	25	25	25	25	25	25	25	25	
	5-2	Lifting speed, with / without load backwards		m/s	0.27	0.29	0.27	0.29	0.27	0.29	0.27	0.29	
	5-2-1	Lifting speed, with 70% load		m/s	0.2	8	0.2	28	0.2	28	0.2	28	
ANCE	5-3	Lowering speed with / without load		m/s	0.50	0.50	0.50	0.50	0.50	0.50	0.50	0.50	
PERFORMANCE	5-5	Drawbar pull - 1.6 km/h 1 mph, with / without load		kN	198	203	198	203	197	203	197	203	
ä	5-5-1	Drawbar pull - stall, with / without load		kN	240	245	240	245	240	245	240	245	
	5-7	Gradeability - 1.6 km/h 1 mph, with / without load (7)		%	28	35	27	35	27	34	27	36	
	5-7-1	Gradeability - stall, with / without load (7)		%	35	35	34	35	33	34	33	36	
	5-9	Acceleration time, with / without load		sec	On rec	quest	On re	quest	On ree	quest	On re	quest	

(1) Unladen with new tyres

(2) Bottom of forks

(3) Full suspension seat in depressed position

(4) Length without carriage (5) Forks in alternative position

(6) Distance centre truck to centre of internal turning radius

(7) Gradeability figures are provided for comparison of tractive performance, but are not intended to endorse the operation of vehicle on the stated inclines. Follow instructions in the operating manual regarding operation on inclines.



	Lift	Lowered	Free lift	Extended	Integrated coil ram wit	h +/-250 mm side shift	Pin type side shift car	rige mounted coil ram
	height h₃ (mm)	height h1 (mm)	height h ₂ (m)	height h₄ (mm)	Capacity @ 1.200 mm load centre (kg)	Mast tilt (forward/ backward) (°)	Capacity @ 1.200 mm load centre	Mast tilt (forward/ backward)
H25XDS9	2,745	5,169	2,745	5,169	30,000	6 / 10	25,000	6 / 10
H25XD12	2,745	5,169	2,745	5,169	30,000	6 / 10	25,000	6 / 10
H28XD12	2,745	5,265	2,745	5,265	36,000	6 / 10	32,000	6 / 10
H30XDS9	2,745	5,265	2,745	5,265	36,000	6 / 10	32,000	6 / 10
H30XD12	2,745	5,265	2,745	5,265	36,000	6 / 10	32,000	6 / 10
H32XDS9	2,745	5,265	2,745	5,265	36,000	6 / 10	32,000	6 / 10
H32XD12	2,745	5,265	2,745	5,265	36,000	6 / 10	32,000	6 / 10

H25XDS9 RATED CAPACITY KG @ 900 MM AND @ 1200 LOAD CENTRE

	Lift	Lowered	Free lift			Side Shift & Fork Pos ERO IN-TO-IN forkpo	sitiong carriage ositioning	Dual Function Side Shift & Fork Positiong carriage with ZERO IN-TO-IN forkpositioning			
	height h₃ (mm)	height h1 (mm)	height h ₂ (m)	height h ₄ (mm)	Capacity @ 900 mm load centre (kg)	Mast tilt (forward/ backward) (°)	Capacity @ 1.200 mm load centre (kg)	Capacity @ 900 mm load centre (kg)	Mast tilt (forward/ backward) (°)	Capacity @ 1.200 mm load centre (kg)	
	3,155	3,491	0	5,016	25,000	6 / 10	22,700	25,000	6 / 10	22,700	
	3,760	3,794	0	5,621	25,000	6 / 10	22,640	25,000	6 / 10	22,640	
JE NFL	4,370	4,099	0	6,231	25,000	6 / 10	22,600	25,000	6 / 10	22,600	
STAGE	4,980	4,404	0	6,841	25,000	6 / 10	22,540	25,000	6 / 10	22,540	
2	6,200	5,014	0	8,061	25,000	6 / 10	22,400	25,000	6 / 10	22,400	
	9,250	6,539	0	11,111	23,720	6 / 6	21,000	20,520 (#)	6 / 6	21,000 (#)	

H25XD12 RATED CAPACITY KG @1200 LOAD CENTRE

	Lift	Lowered	Free lift	Extended	Dual Function Side Shift without ZERO IN-TO	& Fork Positiong carriage)-IN forkpositioning	Dual Function Side Shift with ZERO IN-TO-	& Fork Positiong carriage IN forkpositioning
	height h₃ (mm)	height h1 (mm)	height h ₂ (m)	height h4 (mm)	Mast tilt (forward/ backward) (°)	Capacity @ 1.200 mm load centre (kg)	Mast tilt (forward/ backward) (°)	Capacity @ 1.200 mm load centre (kg)
	3,155	3,491	0	5,016	6 / 10	22,700	6 / 10	22,700
بے	3,760	3,794	0	5,621	6 / 10	22,640	6 / 10	22,640
STAGE NFL	4,370	4,099	0	6,231	6 / 10	22,600	6 / 10	22,600
STAG	4,980	4,404	0	6,841	6 / 10	22,540	6 / 10	22,540
2	6,200	5,014	0	8,061	6 / 10	22,400	6 / 10	22,400
	9,250	6,539	0	11,111	6 / 6	21,000	6 / 6	21,000 (#)

H28XD12 RATED CAPACITY KG @ 900 MM AND @ 1200 LOAD CENTRE

	Lift	Lowered	Free lift	Extended	Dual Function without Z	Side Shift & Fork Pos ZERO IN-TO-IN forkpo	sitiong carriage ositioning	Dual Function S with ZE	Side Shift & Fork Pos RO IN-TO-IN forkpos	sitiong carriage itioning
	height h₃ (mm)	height h1 (mm)	height h ₂ (m)	height h4 (mm)	Capacity @ 900 mm load centre (kg)	Mast tilt (forward/ backward) (°)	Capacity @ 1.200 mm load centre (kg)	Capacity @ 900 mm load centre (kg)	Mast tilt (forward/ backward) (°)	Capacity @ 1.200 mm load centre (kg)
	2,850	3,464	0	4,836	31,860	6 / 10	28,000	31,860	6 / 10	28,000
	3,155	3,616	0	5,141	31,860	6 / 10	28,000	31,860	6 / 10	28,000
	3,760	3,919	0	5,746	31,860	6 / 10	28,000	31,860	6 / 10	28,000
JE NFL	4,370	4,224	0	6,356	31,860	6 / 10	28,000	31,860	6 / 10	28,000
STAGE	6,200	5,139	0	8,186	31,860	6 / 10	28,000	31,860	6 / 10	28,000
2	6,810	5,444	0	8,716	31,700	6 / 10	27,860	31,700	6 / 10	27,860
	9,250	7,174	0	11,746	30,920	6 / 6	27,180	30,920 (#)	6 / 6	27,180 (#)
	9,860	7,479	0	12,356	30,600	6/6	26,900	29,660 (#)	6/6	26,900 (#)



MAST AND CAPACITY INFORMATION <

H30XD9 RATED CAPACITY KG @ 900 MM AND @ 1200 LOAD CENTRE

	Lift	Lowered	Free lift	Extended	Dual Function without 2	Side Shift & Fork Pos ZERO IN-TO-IN forkpo	sitiong carriage ositioning	Dual Function Side Shift & Fork Positiong carriage with ZERO IN-TO-IN forkpositioning			
	height h₃ (mm)	height h1 (mm)	height h ₂ (m)	height h4 (mm)	Capacity @ 900 mm load centre (kg)	Mast tilt (forward/ backward) (°)	Capacity @ 1.200 mm load centre (kg)	Capacity @ 900 mm load centre (kg)	Mast tilt (forward/ backward) (°)	Capacity @ 1.200 mm load centre (kg)	
	2,850	3,464	0	4,836	30,000	6 / 10	27,000	30,000	6 / 10	27,000	
	3,155	3,616	0	5,141	30,000	6 / 10	27,000	30,000	6 / 10	27,000	
NFL	3,760	3,919	0	5,746	30,000	6 / 10	26,940	30,000	6 / 10	26,940	
3E N	4,370	4,224	0	6,356	30,000	6 / 10	26,880	30,000	6 / 10	26,880	
STAGE	6,200	5,139	0	8,186	30,000	6 / 10	26,620	30,000	6 / 10	26,620	
2	6,810	5,444	0	8,716	29,840	6 / 10	26,420	29,840 (#)	6 / 10	26,420 (#)	
	9,250	7,174	0	11,746	28,880	6/6	25,360	28,880 (#)	6/6	25,360 (#)	
	9,860	7,479	0	12,356	28,580	6/6	25,120	28,580 (#)	6/6	25,120 (#)	

H30XD12 RATED CAPACITY KG @ 900 MM AND @ 1200 LOAD CENTRE

	Lift	Lowered	Free lift	Extended		Side Shift & Fork Pos ERO IN-TO-IN forkpo		Dual Function Side Shift & Fork Positiong carriage with ZERO IN-TO-IN forkpositioning			
	height h₃ (mm)	height h1 (mm)	height h ₂ (m)	height h4 (mm)	Capacity @ 900 mm load centre (kg)	Mast tilt (forward/ backward) (°)	Capacity @ 1.200 mm load centre (kg)	Capacity @ 900 mm load centre (kg)	Mast tilt (forward/ backward) (°)	Capacity @ 1.200 mm load centre (kg)	
	2,850	3,464	0	4,836	32,000	6 / 10	30,000	32,000	6 / 10	30,000	
	3,155	3,616	0	5,141	32,000	6 / 10	30,000	32,000	6 / 10	30,000	
	3,760	3,919	0	5,746	32,000	6 / 10	30,000	32,000	6 / 10	30,000	
JE NFL	4,370	4,224	0	6,356	32,000	6 / 10	30,000	32,000	6 / 10	30,000	
2 STAGE	6,200	5,139	0	8,186	32,000	6 / 10	30,000	32,000	6 / 10	30,000	
2	6,810	5,444	0	8,716	31,840	6 / 10	29,840	31,840	6 / 10	29,840	
	9,250	7,174	0	11,746	31,100	6/6	29,000	31,100 (#)	6/6	29,000 (#)	
	9,860	7,479	0	12,356	30,880	6/6	29,680	29,840 (#)	6/6	28,720 (#)	

H32XD9 RATED CAPACITY KG @ 900 MM AND @ 1200 LOAD CENTRE

	Lift	Lowered	Free lift	Extended	Dual Function Side Shift & Fork Positiong carriage without ZERO IN-TO-IN forkpositioning			Dual Function Side Shift & Fork Positiong carriage with ZERO IN-TO-IN forkpositioning		
	height h₃ (mm)	height h1 (mm)	height h ₂ (m)	height h4 (mm)	Capacity @ 900 mm load centre (kg)	Mast tilt (forward/ backward) (°)	Capacity @ 1.200 mm load centre (kg)	Capacity @ 900 mm load centre (kg)	Mast tilt (forward/ backward) (°)	Capacity @ 1.200 mm load centre (kg)
	2,850	3,464	0	4,836	32,000	6 / 10	28,680	32,000	6 / 10	28,680
	3,155	3,616	0	5,141	32,000	6 / 10	28,640	32,000	6 / 10	28,640
ie nfl	3,760	3,919	0	5,746	32,000	6 / 10	28,560	32,000	6 / 10	28,560
	4,370	4,224	0	6,356	32,000	6 / 10	28,500	32,000	6 / 10	28,500
STAGE	6,200	5,139	0	8,186	32,000	6 / 10	28,240	32,000	6 / 10	28,240
2	6,810	5,444	0	8,716	31,840	6 / 10	28,040	31,840	6 / 10	28,040
	9,250	7,174	0	11,746	30,020	6 / 6	26,360	30,020 (#)	6/6	26,360 (#)
	9,860	7,479	0	12,356	29,420	6/6	26,160	29,420 (#)	6/6	26,120 (#)

H32XD12 RATED CAPACITY KG @1200 LOAD CENTRE

	Lift	Lowered	Free lift	Extended	Dual Function Side Shift & Fork Positiong carriage without ZERO IN-TO-IN forkpositioning		Dual Function Side Shift & Fork Positiong carriage with ZERO IN-TO-IN forkpositioning		
	height h₃ (mm)	height h1 (mm)	height h ₂ (m)	height h ₄ (mm)	Mast tilt (forward/ backward) (°)	Capacity @ 1.200 mm load centre (kg)	Mast tilt (forward/ backward) (°)	Capacity @ 1.200 mm load centre (kg)	
	2,850	3,464	0	4,836	6 / 10	32,000	6 / 10	32,000	
	3,155	3,616	0	5,141	6 / 10	32,000	6 / 10	32,000	
2 STAGE NFL	3,760	3,919	0	5,746	6 / 10	32,000	6 / 10	32,000	
	4,370	4,224	0	6,356	6 / 10	32,000	6 / 10	32,000	
STA	6,200	5,139	0	8,186	6 / 10	32,000	6 / 10	32,000	
2	6,810	5,444	0	8,716	6 / 10	32,000	6 / 10	32,000	
	9,250	7,174	0	11,746	6 / 6	31,020	6 / 6	31,020	
	9,860	7,479	0	12,356	6 / 6	30,720	6 / 6	29,820	



> FEATURES AND OPTIONS

Cummins QSB 6.7L 194 Stage IIIA diesel engine with max. 201 KW @ 2.000 rpm and max. 990 Nm at 1.500 rpmXHeavy duty air intakeXRaised air intake - pre-filterXHydrodynamic 5-speed ZF WG211 transmissionXAxle Tech PRLC1794W4H drive axle with oil-immersed brakes (H25XD/S)XAxle Tech PRC3806W4H drive axle with oil-immersed brakes (H28-32XD/S)XDRIVESTDOPTTravel speed limiter - unconditional and customer adjustable - pre-set to 16km/hX14.00 - 24 28 Pneumatic bias drive and steer tyres (H25XD/S)X14.00 - R24 Michelin XZM radial drive and steer tyres (H25XD/S)X16.00 - 25 32PR Pneumatic bias ply drive and steer tires (H28- 32XD/S)X16.00 - 25 32PR Continental straddlemaster bias ply drive and steer tires (H28-32XD/S)X16.00 - R25 Michelin XZM radial drive and steer tyres (H28- 32XD/S)X16.00 - R25 Michelin XZM radial drive and steer tyres (H28- 32XD/S)X16.00 - R25 Michelin XZM radial drive and steer tyres (H28- 32XD/S)X16.00 - R25 Michelin XZM radial drive and steer tyres (H28- 32XD/S)X16.00 - R25 Michelin XZM radial drive and steer tyres (H28- 32XD/S)X16.00 - R25 Michelin XZM radial drive and steer tyres (H28- 32XD/S)X16.00 - R25 Michelin XZM radial drive and steer tyres (H28- 32XD/S)X16.00 - R25 Michelin XZM radial drive and steer tyres (H28- 32XD/S)X16.00 - R25 Michelin XZM radial drive and steer tyres (H28- 32XD/S)X16.00 - R25 Michelin XZM radial drive and steer tyres (H28- 32XD/			_
kW @ 2.000 rpm and max. 990 Nm at 1.500 rpm ^ Heavy duty air intake X Heavy duty air intake X Haised air intake - pre-filter X Hydrodynamic 5-speed ZF WG211 transmission X Axle Tech PRLC1794W4H drive axle with oil-immersed brakes X MitzSD/S) STD OPT Travel speed limiter - unconditional and customer adjustable - pre-sot to 16km/h X 14.00 - 24 28 Pneumatic bias drive and steer tyres (H25XD/S) X 14.00 - 24 28 Pneumatic bias ply drive and steer tyres (H25XD/S) X 16.00 - 25 22PR Pneumatic bias ply drive and steer tyres (H28-D/S) X 16.00 - 25 22PR Pneumatic bias ply drive and steer tyres (H28-32XD/S) X 16.00 - 725 Michelin XZM radial drive and steer tyres (H28-32XD/S) X 16.00 - R25 Michelin XZM radial drive and steer tyres (H28-32XD/S) X 16.00 - R25 Michelin XZM radial drive and steer tyres (H28-32XD/S) X 16.00 - R25 Michelin XZM radial drive and steer tyres (H28-32XD/S) X 16.00 - R25 Michelin XZM radial drive and steer tyres (H28-32XD/S) X 16.00 - R25 Michelin XZM radial drive and steer tyres (H28-32XD/S) X 16.00 - R25 Michelin XZM radial drive and steer tyres (H28-32XD/S) X	PERFORMANCE	STD	OPT
Raised air intake - pre-filter X Hydrodynamic 5-speed ZF WG211 transmission X Axle Tech PRLC1794W4H drive axle with oil-immersed brakes X Axle Tech PRC3806W4H drive axle with oil-immersed brakes X DRIVE STD OPT Travel speed limiter - unconditional and customer adjustable - pre-set to 16km/h X 14.00 - 24 2P Pneumatic bias drive and steer tyres (H25XD/S) X 14.00 - R24 Michelin XZM radial drive and steer tyres (H25XD/S) X 16.00 - 25 32PR Pneumatic bias ply drive and steer tyres (H28-XD/S) X 16.00 - 25 32PR Pneumatic bias ply drive and steer tyres (H28-3XD/S) X 16.00 - 25 32PR Continental straddlemaster bias ply drive and steer tires (H28-3XD/S) X 16.00 - 25 32PR Continental straddlemaster bias ply drive and steer tires (H28-3XD/S) X 16.00 - 25 32PR Continental straddlemaster bias ply drive and steer tires (H28-3XD/S) X 116.00 - 825 Michelin XZM radial drive and steer tyres (H28-3XD/S) X 12.00 - 21 Strape for the fit mast X 2 stage full free lift mast X 2 stage full free lift mast X 3 stage full free lift mast X 3 stage full free lift mast X Mast tilt 6° fo	Cummins QSB 6.7L 194 Stage IIIA diesel engine with max. 201 kW @ 2.000 rpm and max. 990 Nm at 1.500 rpm	Х	
Hydrodynamic 5-speed ZF WG211 transmission X Axle Tech PRLC1794W4H drive axle with oil-immersed brakes X Axle Tech PRC306W4H drive axle with oil-immersed brakes X Axle Tech PRC306W4H drive axle with oil-immersed brakes X DRIVE STD OPT Travel speed limiter - unconditional and customer adjustable - pre-set to 16km/h X 14.00 - R24 Pneumatic bias drive and steer tyres (H25XD/S) X 14.00 - R24 Trelleborg radial drive and steer tyres (H25XD/S) X 16.00 - 25 32PR Pneumatic bias ply drive and steer tyres (H28- 32XD/S) X 16.00 - 25 32PR Continental straddlemaster bias ply drive and steer tires (H28-32XD/S) X 16.00 - 25 32PR Continental straddlemaster tyres (H28- 32XD/S) X Spare wheels and tyres X LIFT STD OPT Single stage M0N0 mast X 2 stage full free lift mast X 3 stage full free lift mast X Mast tilt 6° forward / 10° back X Mast tilt 6° forward / 10° back X Pin type carriage X Pin type side shift frame carriage with independent fork positioner X Pin type side shift frame carriage with independent fo	Heavy duty air intake	Х	
Avie Tech PRLC1794W4H drive axle with oil-immersed brakesXRAVE Tech PRC3806W4H drive axle with oil-immersed brakesXDRIVESTDTravel speed limiter - unconditional and customer adjustable - pre-set to f8km/hX14.00 - 24 28 Pneumatic bias drive and steer tyresX14.00 - R24 Michelin XZM radial drive and steer tyresX14.00 - R24 Michelin XZM radial drive and steer tyresX16.00 - 25 32PR Pneumatic bias ply drive and steer tyres (H28- XZD/S)X16.00 - 25 32PR Continental straddlemaster bias ply drive and steer tires (H28-3ZD/S)X16.00 - 25 32PR Continental straddlemaster bias ply drive and steer tires (H28-3ZD/S)X15.00 - 25 32PR Continental straddlemaster bias ply drive and steer tires (H28-3ZD/S)X16.00 - 25 32PR Continental straddlemaster bias ply drive and steer tires (H28-3ZD/S)X16.00 - 25 32PR Continental straddlemaster bias ply drive and steer tires (H28-3ZD/S)X17 Jarget M0NO mastX2 stage non-free lift mastX2 stage full free lift mastX3 stage full free lift mastXMast tilt 5° forward / 10° backXMast tilt 5° forward / 10° backXHydraulic accumulatorXPressure compensated loweringXPin type side shift carriage with fork positionerXPin type side shift frame carriage with independent fork positioningXPin type add function sideshift fork positioner with 1 auxiliary functionXNook type dual function sideshift fork positioner carriageX <td>Raised air intake - pre-filter</td> <td></td> <td>Х</td>	Raised air intake - pre-filter		Х
Axle Tech PRC3806W4H drive axle with oil-immersed brakesXDRIVESTDOPTTravel speed limiter - unconditional and customer adjustable - pre-set to 16km/hX14.00 - 24 28 Pneumatic bias drive and steer tyresX14.00 - 24 28 Pneumatic bias drive and steer tyresX14.00 - R24 Michelin XZM radial drive and steer tyresX16.00 - 25 32PR Pneumatic bias ply drive and steer tires (H28- SZXD/S)X16.00 - 25 32PR Continental straddlemaster bias ply drive and steer tires (H28-3ZXD/S)X16.00 - 25 32PR Continental straddlemaster bias ply drive and steer tires (H28-3ZXD/S)X16.00 - 25 32PR Continental straddlemaster bias ply drive and steer tires (H28-3ZXD/S)X16.00 - 25 32PR Continental straddlemaster bias ply drive and steer tires (H28-3ZXD/S)X116.00 - 25 32PR Continental straddlemaster bias ply drive and steer tires (H28-3ZXD/S)X117STDOPTSingle stage M0N0 mastX2 stage non-free lift mastX2 stage full free lift mastX3 stage full free lift mastXMast tilt 6° forward / 10° backXMast tilt 6° forward / 10° backXHydraulic accumulatorXPressure compensated loweringXHANDLINGPOPTPin type carriage with independent fork positionerXPin type side shift frame carriage with independent fork positioner with 1 auxillary function -300mm in-to-10XHook type dual function sideshift fork positioner carriageXNok type dual function	Hydrodynamic 5-speed ZF WG211 transmission	Х	
AADRIVESTDTravel speed limiter - unconditional and customer adjustable - pre-set to 16km/hX14.00 - 24 28 Pneumatic bias drive and steer tyres (H25XD/S)X14.00 - R24 Michelin XZM radial drive and steer tyres (H25XD/S)X14.00 - R24 Trelleborg radial drive and steer tyres (H25XD/S)X16.00 - 25 32PR Continental straddlemaster bias ply drive and steer tires (H28-3ZD/S)X16.00 - 25 32PR Continental straddlemaster bias ply drive and steer tires (H28-3ZD/S)X16.00 - 725 32PR Continental straddlemaster bias ply drive and steer tires (H28-3ZD/S)X16.00 - 725 32PR Continental straddlemaster bias ply drive and steer tires (H28-3ZD/S)X16.00 - 725 32PR Continental straddlemaster bias ply drive and steer tires (H28-3ZD/S)X17Stop explanation of the steer tyres (H28- SZD/S)X2 stage non-free lift mastX2 stage full free lift mastX2 stage full free lift mastX3 stage full free lift mastXMast till 6° forward / 10° backXMast till 6° forward / 10° backXHydraulic accumulatorXPressure compensated loweringXHANDLINCSTDPin type carriage with independent fork positionerXPin type side shift trame carriage with independent fork positioningXPin type dual function sideshift individual fork positioner with 1 auxiliary function - 300mm in-to-inXHook type dual function sideshift individual fork positioner with 1 auxiliary function - 300mm in-to-in <t< td=""><td>Axle Tech PRLC1794W4H drive axle with oil-immersed brakes (H25XD/S)</td><td>х</td><td></td></t<>	Axle Tech PRLC1794W4H drive axle with oil-immersed brakes (H25XD/S)	х	
Travel speed limiter - unconditional and customer adjustable - pre-set to 16km/hX14.00 - 24 28 Pneumatic bias drive and steer tyres (H25XD/S)X14.00 - R24 Trelleborg radial drive and steer tyres (H25XD/S)X16.00 - R24 Trelleborg radial drive and steer tyres (H25XD/S)X16.00 - 25 32PR Pneumatic bias ply drive and steer tires (H28- SZXD/S)X16.00 - 25 32PR Continental straddlemaster bias ply drive and steer tires (H28-3ZXD/S)X16.00 - 25 32PR Continental straddlemaster bias ply drive and steer tires (H28-3ZXD/S)X16.00 - R25 Michelin XZM radial drive and steer tyres (H28- SZXD/S)X16.00 - R25 Michelin XZM radial drive and steer tyres (H28- SZXD/S)X16.00 - R25 Michelin XZM radial drive and steer tyres (H28- SZXD/S)X110 Set and MONO mastX2 stage non-free lift mastX2 stage full free lift mastX3 stage full free lift mastX3 stage full free lift mastXMast till 6° forward / 10° backXMast till 6° forward / 10° backXHADUINGSTDPrin type carriageXPin type side shift frame carriage with independent fork positioningXPin type side shift frame carriage with independent fork positioningXPin type side shift frame carriage with independent fork positioner with 1 auxillary function sideshift individual fork positioner with <td></td> <td>х</td> <td></td>		х	
pre-set to 16km/h X 14.00 - 24 28 Pneumatic bias drive and steer tyres (H25XD/S) X 14.00 - R24 Trelleborg radial drive and steer tyres (H25XD/S) X 14.00 - R24 Trelleborg radial drive and steer tyres (H25XD/S) X 16.00 - 25 32PR Pneumatic bias ply drive and steer tires (H28- 3XZD/S) X 16.00 - 25 32PR Continental straddlemaster bias ply drive and steer tires (H28-3ZVD/S) X 16.00 - 25 32PR Continental straddlemaster bias ply drive and steer tires (H28-3ZVD/S) X 50.00 - R25 Michelin XZM radial drive and steer tyres (H28- 3ZXD/S) X Spare wheels and tyres X LIFT STD OPT Single stage M0N0 mast X 2 stage non-free lift mast X 3 stage full free lift mast X 3 stage full free lift mast X Mast tilt 6° forward / 10° back X Mast tilt 6° forward / 10° back X HADULINC STD Pressure compensated lowering X HANDLINC STD OPT Pin type side shift frame carriage with independent fork positioning X Hook type dual function sideshift individual fork positioner with 1 auxiliary function X	DRIVE	STD	0PT
14.00 - R24 Michelin XZM radial drive and steer tyresX14.00 - R24 Trelleborg radial drive and steer tyres (H25XD/S)X16.00 - 25 32PR Pneumatic bias ply drive and steer tires (H28-32XD/S)X16.00 - 25 32PR Continental straddlemaster bias ply drive and steer tires (H28-32XD/S)X16.00 - R25 Michelin XZM radial drive and steer tyres (H28- 32XD/S)XSpare wheels and tyresXLIFTSTD OPTSingle stage MONO mastX2 stage non-free lift mastX2 stage non-free lift mastX3 stage full free lift mastXMast tilt 6° forward / 10° backXMast tilt 6° forward / 10° backXTilt indicator, mechanically actingXHANDLINGSTD OPTPin type carriageXPin type sideshift carriage with fork positionerXPin type sideshift frame carriage with independent fork positioningXPin type side shift frame carriage with independent fork positioningXPin type side shift frame carriage with independent fork positioningXPin type dual function sideshift individual fork positioner with 1 auxillary functionXPin type dual function sideshift fork positioner carriage auxillary functionXPin type dual function sideshift fork positioner carriage AXNook type	Travel speed limiter - unconditional and customer adjustable - pre-set to 16km/h		Х
(H25XD/S) X 14.00 - R24 Trelleborg radial drive and steer tires (H25XD/S) X 16.00 - 25 32PR Pneumatic bias ply drive and steer tires (H28-32XD/S) X 16.00 - 75 53PR Continental straddlemaster bias ply drive and steer tires (H28-32XD/S) X 16.00 - 75 53PR Continental straddlemaster bias ply drive and steer tires (H28-32XD/S) X Spare wheels and tyres X LIFT STD OPT Single stage MONO mast X 2 stage non-free lift mast X 3 stage full free lift mast X 3 stage full free lift mast X Mast tilt 6° forward / 10° back X Mast tilt 6° forward / 10° back X Hydraulic accumulator X Pressure compensated lowering X HANDLING STD Pin type side shift frame carriage with independent fork positioner X Pin type side shift frame carriage with independent fork positioner with 1 auxillary function 300mm in-to-in X Hook type dual function sideshift individual fork positioner with 1 auxillary function 300mm in-to-in X Pin type side shift frame carriage with independent fork positioner with 1 auxillary function 300m in-to-in X Hook type	14.00 - 24 28 Pneumatic bias drive and steer tyres (H25XD/S)	Х	
16.00 - 25 32PR Pneumatic bias ply drive and steer tires (H28- 32XD/S) X 16.00 - 25 32PR Continental straddlemaster bias ply drive and steer tires (H28-32XD/S) X 16.00 - R25 Michelin XZM radial drive and steer tyres (H28- 32XD/S) X Spare wheels and tyres X LIFT STD OPT Single stage MONO mast X 2 stage non-free lift mast X 2 stage full free lift mast X 3 stage full free lift mast X Mast tilt 6° forward / 10° back X Mast tilt 5° forward / 10° back X Hydraulic accumulator X Pressure compensated lowering X HANDLING STD Pin type carriage X Pin type sideshift carriage with fork positioner X Pin type sideshift rame carriage with independent fork positioner X Pin type side shift frame carriage with independent fork positioner with auxillary function X Hook type dual function sideshift individual fork positioner with auxillary function - 300mm in-to-in X Hook type dual function sideshift fork positioner carriage X X Hook type dual function s	14.00 - R24 Michelin XZM radial drive and steer tyres (H25XD/S)		х
32XD/s) A 16.00 - 25 32PR Continental straddlemaster bias ply drive and steer tires (H28-32XD/S) X 16.00 - 25 Michelin XZM radial drive and steer tyres (H28-32XD/S) X Spare wheels and tyres X LIFT STD OPT Single stage MONO mast X 2 stage non-free lift mast X 3 stage full free lift mast X 3 stage full free lift mast X Mast tilt 6° forward / 10° back X Mast tilt 5° forward / 10° back X Tilt indicator, mechanically acting X Hydraulic accumulator X Pressure compensated lowering X Pin type carriage X Pin type side shift frame carriage with independent fork positioner X Pin type ide shift frame carriage with independent fork positioner with auxiliary function sideshift individual fork positioner with auxiliary function sideshift fork positioner carriage X Hook type dual function sideshift fork positioner carriage - 0mm in-to-in X Hook type dual function sideshift fork positioner carriage - 0mm in-to-in X Hook type dual function sideshift fork positioner carriage - 0mm in-to-in X Hook type dual function sideshift fork position	14.00 - R24 Trelleborg radial drive and steer tyres (H25XD/S)		Х
steer tires (H28-32XD/S) X 16.00 - R25 Michelin XZM radial drive and steer tyres (H28- 32XD/S) X Spare wheels and tyres X LIFT STD OPT Single stage MON0 mast X 2 stage non-free lift mast X 2 stage full free lift mast X 3 stage full free lift mast X Mast tilt 6° forward / 10° back X Hydraulic accumulator X Pressure compensated lowering X HANDLING STD Pin type carriage X Pin type carriage with independent fork positioner X Pin type side shift trame carriage with independent fork positioner X Pin type side shift frame carriage with independent fork positioner with 1 auxiliary function sideshift individual fork positioner with 1 auxiliary function - 300mm in-to-in X Hook type dual function sideshift fork positioner carriage X Pin type cariage with integrated ram with +/- 250 mm sideshift, ram length 1500mm. X 200 x 105 x 2440 mm Hook type forks (H25XD/S)	16.00 - 25 32PR Pneumatic bias ply drive and steer tires (H28- 32XD/S)	Х	
32XD/S)XSpare wheels and tyresXLIFTSTDOPTSingle stage MON0 mastX2 stage non-free lift mastX2 stage full free lift mastX3 stage full free lift mastXMast tilt 6° forward / 10° backXMast tilt 6° forward / 10° backXMast tilt 15° forward / 10° backXMast tilt 15° forward / 10° backXHANDLINGXPressure compensated loweringXHANDLINGSTDPin type carriageXPin type carriage with independent fork positionerXPin type ide shift frame carriage with independent fork positionerXPin type ide shift frame carriage with independent fork positionerXPin type ide shift frame carriage with independent fork positionerXPin type ide shift frame carriage with independent fork positionerXHook type dual function sideshift individual fork positioner with 1 auxiliary function - 300mm in-to-inXHook type dual function sideshift fork positioner carriageXHook type dual function sideshift fork positioner carriage - 0mmXNobit x 2440 mm Hook type forks (H25XD/S)X300 x 105 x 2440 mm Pin type forks (H25XD/S)X300 x 105 x 2440 mm Pin type forks (H28-32XD/S)X300 x 105 x 2440 mm Pin type forks (H28-32XD/S)X300 x 105 x 2440 mm Pin type forks (H28-32XD/S)X300 x 105 x 2440 mm Pin type forks (H28-32XD/S)X300 x 105 x 2440 mm Pin type forks (H28-32XD/S)X	16.00 - 25 32PR Continental straddlemaster bias ply drive and steer tires (H28-32XD/S)		Х
LIFTSTDOPTSingle stage MON0 mastX2 stage non-free lift mastX2 stage full free lift mastX3 stage full free lift mastXMast tilt 6° forward / 10° backXMast tilt 6° forward / 10° backXMast tilt 15° forward / 10° backXItt indicator, mechanically actingXHydraulic accumulatorXPressure compensated loweringXPin type carriageXPin type carriage with independent fork positionerXPin type ide shift frame carriage with independent fork positionerXPin type ide shift frame carriage with independent fork positionerXHook type dual function sideshift individual fork positioner with 1 auxiliary function - 300mm in-to-inXHook type dual function sideshift fork positioner carriageXPin type carriage with integrated ram with +/- 250 mm sideshift; ram length 1500mm.X280 x 105 x 2440 mm Pin type forks (H25XD/S)X300 x 105 x 2440 mm Pin type forks (H25XD/S)X300 x 105 x 2440 mm Pin type forks (H28-32XD/S)X300 x 110 x 2440 mm Pin type forks (H28-32XD/S)X300 x 110 x 2440 mm Pin type forks (H28-32XD/S)X300 x 110 x 2440 mm Pin type forks (H28-32XD/S)X1500mm integrated coil ram 356 x 1500 mmXHook type coil ram 356 x 1500 mmXPin type coil ram 356 x 1500 mmXPin type coil ram 356 x 1500 mmXYre handler - TH25K164L integralX	16.00 - R25 Michelin XZM radial drive and steer tyres (H28- 32XD/S)		Х
Single stage MON0 mastX2 stage non-free lift mastX2 stage full free lift mastX3 stage full free lift mastXMast tilt 6° forward / 10° backXMast tilt 6° forward / 10° backXMast tilt 15° forward / 10° backXItt indicator, mechanically actingXHydraulic accumulatorXPressure compensated loweringXHANDLINGSTDPin type carriageXPin type side shift frame carriage with fork positionerXPin type side shift frame carriage with independent fork positioningXPin type side shift frame carriage with independent fork positioningXHook type dual function sideshift individual fork positioner with 1 auxiliary function - 300mm in-to-inXHook type dual function sideshift fork positioner carriageXPin type side shift frame carriage with +/- 250 mm sideshift; arm length 1500mm.X280 x 105 x 2440 mm Hook type forks (H25XD/S)X300 x 105 x 2440 mm Pin type forks (H25XD/S)X300 x 105 x 2440 mm Pin type forks (H28-32XD/S)X300 x 110 x 2440 mm Pin type forks (H28-32XD/S)X300 x 110 x 2440 mm Pin type forks (H28-32XD/S)X1500mm integrated coil ramXHook type coil ram 356 x 1500 mmXPin type coil ram 356 x 1500 mmXPin type coil ram 356 x 1500 mmXYre handler - TH25K164L integralX	Spare wheels and tyres		Х
Image or a product of the set of the se	LIFT	STD	OPT
2 stage full free lift mast X 3 stage full free lift mast X 3 stage full free lift mast X Mast tilt 6° forward / 10° back X Mast tilt 15° forward / 10° back X Mast tilt 15° forward / 10° back X Tilt indicator, mechanically acting X Hydraulic accumulator X Pressure compensated lowering X HANDLING STD Pin type carriage X Pin type carriage with independent fork positioner X Pin type side shift carriage with independent fork positioner X Pin type side shift frame carriage with independent fork positioning X Pin type side shift frame carriage with independent fork positioner with 1 auxiliary function sideshift individual fork positioner with 1 auxiliary function sideshift individual fork positioner with 1 auxiliary function - 300m in-to-in X Hook type dual function sideshift fork positioner carriage - 0mm in-to-in X Pin type carriage with integrated ram with +/- 250 mm sideshift; ram length 1500mm. X 280 x 105 x 2440 mm Hook type forks (H25XD/S) X 300 x 105 x 2440 mm Pin type forks (H28-32XD/S) X 300 x 105 x 2440 mm Pin type forks (H28-32XD/S) X <td>Single stage MONO mast</td> <td></td> <td>Х</td>	Single stage MONO mast		Х
3 stage full free lift mast X Mast tilt 6° forward / 10° back X Mast tilt 6° forward / 10° back X Mast tilt 15° forward / 10° back X Mast tilt 15° forward / 10° back X Mast tilt 15° forward / 10° back X Tilt indicator, mechanically acting X Hydraulic accumulator X Pressure compensated lowering X HANDLING STD OPT Pin type carriage X Pin type sideshift carriage with fork positioner X Pin type side shift frame carriage with independent fork positioner X Pin type side shift frame carriage with independent fork positioner with positioning X Hook type dual function sideshift individual fork positioner with 1 auxiliary function X Hook type dual function sideshift individual fork positioner with 1 auxiliary function - 300mm in-to-in X Hook type dual function sideshift fork positioner carriage X Hook type dual function sideshift fork positioner carriage - 0mm in-to-in X Hook type dual function sideshift fork positioner carriage - 0mm in-to-in X Nook type dual function sideshift fork positioner carriage - 0mm in-to-in X Stop x 24	2 stage non-free lift mast	Х	
Mast tilt 6° forward / 10° backXMast tilt 6° forward / 6° backXMast tilt 15° forward / 10° backXMast tilt 15° forward / 10° backXTilt indicator, mechanically actingXHydraulic accumulatorXPressure compensated loweringXHANDLINGSTD OPTPin type carriageXPin type sideshift carriage with fork positionerXPin type carriage with independent fork positionerXPin type side shift frame carriage with independent fork positioningXPin type side shift frame carriage with independent fork positioningXPin type side shift frame carriage with independent fork positioningXHook type dual function sideshift individual fork positioner with 1 auxiliary functionXHook type dual function sideshift individual fork positioner with 1 auxiliary function - 300mm in-to-inXHook type dual function sideshift fork positioner carriageXHook type dual function sideshift fork positioner carriageXNot type carriage with integrated ram with +/- 250 mm sideshift; ram length 1500mm.X280 x 105 x 2440 mm Hook type forks (H25XD/S)X300 x 105 x 2440 mm Pin type forks (H28-32XD/S)X300 x 110 x 2440 mm Pin type forks (H28-32XD/S)X300 x 110 x 2440 mm Pin type forks (H28-32XD/S)X300 x 110 x 2440 mm Pin type forks (H28-32XD/S)X300 x 110 x 2440 mm Pin type forks (H28-32XD/S)X300 x 110 x 2440 mm Pin type forks (H28-32XD/S)X1500mm integrated coil ram 356 x 1500 mm <td>2 stage full free lift mast</td> <td></td> <td>Х</td>	2 stage full free lift mast		Х
Mast tilt 6° forward / 6° backXMast tilt 15° forward / 10° backXTilt indicator, mechanically actingXHydraulic accumulatorXPressure compensated loweringXHANDLINGSTDPin type carriageXPin type sideshift carriage with fork positionerXPin type sideshift carriage with independent fork positionerXPin type side shift frame carriage with independent fork positioningXPin type side shift frame carriage with independent fork positioningXPin type side shift frame carriage with independent fork positioningXPin type side shift frame carriage with independent fork positioner with auxiliary functionXHook type dual function sideshift individual fork positioner with 1 auxiliary function - 300mm in-to-inXHook type dual function sideshift fork positioner carriage - 0mm in-to-inXPin type carriage with integrated ram with +/- 250 mm sideshift; ram length 1500mm.X280 x 105 x 2440 mm Hook type forks (H25XD/S)X300 x 105 x 2440 mm Pin type forks (H28-32XD/S)X300 x 110 x 2440 mm Pin type forks (H28-32XD/S)X300 x 110 x 2440 mm Pin type forks (H28-32XD/S)X300 x 110 x 2440 mm Pin type forks (H28-32XD/S)X1500mm integrated coil ramXHook type coil ram 356 x 1500 mmXPin type coil ram 356 x	3 stage full free lift mast		Х
Mast tilt 15° forward / 10° backXTilt indicator, mechanically actingXHydraulic accumulatorXPressure compensated loweringXHANDLINGSTDPin type carriageXPin type sideshift carriage with fork positionerXPin type sideshift carriage with independent fork positionerXPin type side shift frame carriage with independent fork positioningXPin type side shift frame carriage with independent fork positioningXPin type side shift frame carriage with independent fork positioningXPin type side shift frame carriage with independent fork positioner with auxiliary functionXHook type dual function sideshift individual fork positioner with 1 auxiliary functionXHook type dual function sideshift fork positioner carriageXHook type dual function sideshift fork positioner carriageXPin type carriage with integrated ram with +/- 250 mm sideshift; ram length 1500mm.X280 x 105 x 2440 mm Hook type forks (H25XD/S)X300 x 105 x 2440 mm Pin type forks (H28-32XD/S)X300 x 110 x 2440 mm Hook type forks (H28-32XD/S)X300 x 110 x 2440 mm Pin type forks (H28-32XD/S)X300 x 110 x 2440 mm Pin type forks (H28-32XD/S)X1500mm integrated coil ramXHook type coil ram 356 x 1500 mmXPin type coil ram 356 x 15	Mast tilt 6° forward / 10° back	Х	
Tilt indicator, mechanically actingXHydraulic accumulatorXPressure compensated loweringXHANDLINGSTDPin type carriageXPin type carriage with fork positionerXPin type sideshift carriage with fork positionerXPin type sideshift rame carriage with independent fork positioningXPin type side shift frame carriage with independent fork positioningXPin type side shift frame carriage with independent fork positioningXHok type dual function sideshift individual fork positioner with 1 auxiliary functionXHook type dual function sideshift fork positioner carriageXHook type dual function sideshift fork positioner carriageXHook type dual function sideshift fork positioner carriageXHook type dual function sideshift fork positioner carriageXNok type dual function sideshift fork positioner carriageXNot type carriage with integrated ram with +/- 250 mm sideshift; ram length 1500mm.X280 x 105 x 2	Mast tilt 6° forward / 6° back		Х
Hydraulic accumulatorXPressure compensated loweringXHANDLINGSTDPin type carriageXPin type sideshift carriage with fork positionerXPin type sideshift carriage with independent fork positionerXPin type side shift frame carriage with independent fork positioningXPin type side shift frame carriage with independent fork positioningXPin type side shift frame carriage with independent fork positioningXPin type side shift frame carriage with independent fork positioningXHook type dual function sideshift individual fork positioner with 1 auxiliary function - 300mm in-to-inXHook type dual function sideshift fork positioner carriageXHook type dual function sideshift fork positioner carriage - 0mmXIntype carriage with integrated ram with +/- 250 mm sideshift; ram length 1500mm.X280 x 105 x 2440 mm Hook type forks (H25XD/S)X300 x 105 x 2440 mm Pin type forks (H28-32XD/S)X300 x 110 x 2440 mm Pin type forks (H28-32XD/S)X300 x 110 x 2440 mm Pin type forks (H28-32XD/S)X1500mm integrated coil ramXHook type coil ram 356 x 1500 mmXPin type coil ram 356 x 1500 mmXPin type coil ram 356 x 1800 mmX<	Mast tilt 15° forward / 10° back		Х
Pressure compensated loweringXHANDLINGSTDOPTPin type carriageXPin type sideshift carriage with fork positionerXPin type sideshift carriage with independent fork positionerXPin type side shift frame carriage with independent fork positioningXPin type side shift frame carriage with independent fork positioningXPin type side shift frame carriage with independent fork positioningXPin type side shift frame carriage with independent fork positioningXHook type dual function sideshift individual fork positioner with 1 auxiliary functionXHook type dual function sideshift fork positioner carriageXHook type dual function sideshift fork positioner carriage - 0mm in-to-inXHook type dual function sideshift fork positioner carriage - 0mm in-to-inXPin type carriage with integrated ram with +/- 250 mm sideshift; ram length 1500mm.X280 x 105 x 2440 mm Hook type forks (H25XD/S)X300 x 105 x 2440 mm Pin type forks (H28-32XD/S)X300 x 105 x 2440 mm Pin type forks (H28-32XD/S)X300 x 110 x 2440 mm Pin type forks (H28-32XD/S)X300 x 110 x 2440 mm Pin type forks (H28-32XD/S)X1500mm integrated coil ramXHook type coil ram 356 x 1500 mmXPin type coil ram 356 x 1800 mmXPin	Tilt indicator, mechanically acting		Х
HANDLINGSTDOPTPin type carriageXPin type sideshift carriage with fork positionerXPin type carriage with independent fork positionerXPin type side shift frame carriage with independent fork postitioningXPin type side shift frame carriage with independent fork postitioningXPin type side shift frame carriage with independent fork postitioningXHook type dual function sideshift individual fork positioner with 1 auxiliary functionXHook type dual function sideshift individual fork positioner with 1 auxiliary function - 300mm in-to-inXHook type dual function sideshift fork positioner carriageXHook type dual function sideshift fork positioner carriage - 0mm in-to-inXHook type dual function sideshift fork positioner carriage - 0mm in-to-inXPin type carriage with integrated ram with +/- 250 mm sideshift; ram length 1500mm.X280 x 105 x 2440 mm Hook type forks (H25XD/S)X300 x 105 x 2440 mm Pin type forks (H28-32XD/S)X300 x 110 x 2440 mm Pin type forks (H28-32XD/S)X300 x 110 x 2440 mm Pin type forks (H28-32XD/S)X300 x 110 x 2440 mm Pin type forks (H28-32XD/S)X1500mm integrated coil ramXHook type coil ram 356 x 1500 mmXPin type coil ram 356 x 1800 mmXPin type coil ram 356 x 1800 mmXPin type coil ram 356 x 1800 mmXTyre handler - TH25K164L integralXTyre handler - TH36K164L integralX	Hydraulic accumulator		Х
Pin type carriageXPin type sideshift carriage with fork positionerXPin type carriage with independent fork positionerXPin type side shift frame carriage with independent fork postitioningXPin type side shift frame carriage with independent fork postitioningXPin type side shift frame carriage with independent fork postitioningXPin type side shift frame carriage with independent fork postitioningXHook type dual function sideshift individual fork positioner with 1 auxiliary function - 300mm in-to-inXHook type dual function sideshift fork positioner carriageXHook type dual function sideshift fork positioner carriage - 0mm in-to-inXPin type carriage with integrated ram with +/- 250 mm sideshift; ram length 1500mm.X280 x 105 x 2440 mm Hook type forks (H25XD/S)X300 x 105 x 2440 mm Pin type forks (H28-32XD/S)X300 x 110 x 2440 mm Pin type forks (H28-32XD/S)X300 x 110 x 2440 mm Pin type forks (H28-32XD/S)X300 x 110 x 2440 mm Pin type forks (H28-32XD/S)X1500mm integrated coil ramXHook type coil ram 356 x 1500 mmXPin type coil ram 356 x 1500 mmXPin type coil ram 356 x 1500 mmXPin type coil ram 356 x 1500 mmXTyre handler - TH25K164L integralXTyre handler - TH36K164L integralX	Pressure compensated lowering	Х	
Pin type sideshift carriage with fork positionerXPin type side shift frame carriage with independent fork positioningXPin type side shift frame carriage with independent fork positioningXPin type side shift frame carriage with independent fork positioningXPin type side shift frame carriage with independent fork positioningXHook type dual function sideshift individual fork positioner with 1 auxiliary functionXHook type dual function sideshift individual fork positioner with 1 auxiliary function - 300mm in-to-inXHook type dual function sideshift fork positioner carriageXHook type dual function sideshift fork positioner carriage - 0mm in-to-inXPin type carriage with integrated ram with +/- 250 mm sideshift; ram length 1500mm.X280 x 105 x 2440 mm Hook type forks (H25XD/S)X300 x 105 x 2440 mm Pin type forks (H28-32XD/S)X300 x 110 x 2440 mm Pin type forks (H28-32XD/S)X300 x 110 x 2440 mm Pin type forks (H28-32XD/S)X300 x 110 x 2440 mm Pin type forks (H28-32XD/S)X300 x 110 x 2440 mm Pin type forks (H28-32XD/S)X300 x 110 x 2440 mm Pin type forks (H28-32XD/S)X300 x 110 x 2440 mm Pin type forks (H28-32XD/S)X1500mm integrated coil ramXHook type coil ram 356 x 1500 mmXPin type coil ram 356 x 1800 mmXPin type coil ram 356 x 1800 mmXPin type coil ram 356 x 1800 mmXTyre handler - TH25K164L integralXTyre handler - TH36K164L integralX	HANDLING	STD	0PT
Pin type carriage with independent fork positionerXPin type side shift frame carriage with independent fork postitioningXPin type side shift frame carriage with independent fork postitioningXHook type dual function sideshift individual fork positioner with 1 auxiliary functionXHook type dual function sideshift individual fork positioner with 1 auxiliary function - 300mm in-to-inXHook type dual function sideshift fork positioner carriageXHook type dual function sideshift fork positioner carriageXHook type dual function sideshift fork positioner carriage - 0mm in-to-inXPin type carriage with integrated ram with +/- 250 mm sideshift; ram length 1500mm.X280 x 105 x 2440 mm Hook type forks (H25XD/S)X300 x 105 x 2440 mm Pin type forks (H28-32XD/S)X300 x 105 x 2440 mm Pin type forks (H28-32XD/S)X300 x 110 x 2440 mm Pin type forks (H28-32XD/S)X300 x 110 x 2440 mm Pin type forks (H28-32XD/S)X300 x 110 x 2440 mm Pin type forks (H28-32XD/S)X300 x 110 x 2440 mm Pin type forks (H28-32XD/S)X300 x 110 x 2440 mm Pin type forks (H28-32XD/S)X300 x 110 x 2440 mm Pin type forks (H28-32XD/S)X1500mm integrated coil ramXHook type coil ram 356 x 1500 mmXPin type coil ram 356 x 1800 mmXPin type coil ram 356 x 1800 mmXTyre handler - TH25K164L integralXTyre handler - TH36K164L integralX	Pin type carriage		Х
Pin type side shift frame carriage with independent fork postitioningXPin type side shift frame carriage with independent fork postitioningXHook type dual function sideshift individual fork positioner with 1 auxiliary functionXHook type dual function sideshift individual fork positioner with 1 auxiliary function - 300mm in-to-inXHook type dual function sideshift fork positioner carriage in-to-inXHook type dual function sideshift fork positioner carriage in-to-inXPin type carriage with integrated ram with +/- 250 mm sideshift; ram length 1500mm.X280 x 105 x 2440 mm Hook type forks (H25XD/S)X300 x 105 x 2440 mm Pin type forks (H28-32XD/S)X300 x 105 x 2440 mm Pin type forks (H28-32XD/S)X300 x 110 x 2440 mm Pin type forks (H28-32XD/S)X300 x 110 x 2440 mm Pin type forks (H28-32XD/S)X300 x 110 x 2440 mm Pin type forks (H28-32XD/S)X300 x 110 x 2440 mm Pin type forks (H28-32XD/S)XYYHook type coil ram 356 x 1500 mmXPin type coil ram 356 x 1800 mmXPin type coil ram 356 x 1800 mmXYYPin type coil ram 356 x 1800 mmXYYYYYYYYYYYYYYYYYYYYYYYYYYYYYYY <td< td=""><td>Pin type sideshift carriage with fork positioner</td><td></td><td>Х</td></td<>	Pin type sideshift carriage with fork positioner		Х
postitioningXPin type side shift frame carriage with independent fork postitioningXHook type dual function sideshift individual fork positioner with 1 auxiliary functionXHook type dual function sideshift individual fork positioner with 1 auxiliary function - 300mm in-to-inXHook type dual function sideshift fork positioner carriageXHook type dual function sideshift fork positioner carriage - 0mm in-to-inXPin type carriage with integrated ram with +/- 250 mm sideshift; ram length 1500mm.X280 x 105 x 2440 mm Hook type forks (H25XD/S)X300 x 105 x 2440 mm Pin type forks (H28-32XD/S)X300 x 105 x 2440 mm Pin type forks (H28-32XD/S)X300 x 110 x 2440 mm Pin type forks (H28-32XD/S)X300 x 110 x 2440 mm Pin type forks (H28-32XD/S)X300 x 110 x 2440 mm Pin type forks (H28-32XD/S)X300 x 110 x 2440 mm Pin type forks (H28-32XD/S)XS00 x 110 x 2440 mm Pin type forks (H28-32XD/S)X1500mm integrated coil ramXHook type coil ram 356 x 1500 mmXPin type coil ram 356 x 1800 mmXPin type coil ram 356 x 1800 mmXPin type coil ram 356 x 1800 mmXTyre handler - TH25K164L integralXTyre handler - TH36K164L integralX	Pin type carriage with independent fork positioner		Х
postitioningXHook type dual function sideshift individual fork positioner with 1 auxiliary function - 300mm in-to-inXHook type dual function sideshift individual fork positioner with 1 auxiliary function - 300mm in-to-inXHook type dual function sideshift fork positioner carriageXHook type dual function sideshift fork positioner carriage - 0mm in-to-inXPin type carriage with integrated ram with +/- 250 mm sideshift; ram length 1500mm.X280 x 105 x 2440 mm Hook type forks (H25XD/S)X280 x 105 x 2440 mm Pin type forks (H25XD/S)X300 x 105 x 2440 mm Pin type forks (H28-32XD/S)X300 x 105 x 2440 mm Pin type forks (H28-32XD/S)X300 x 110 x 2440 mm Pin type forks (H28-32XD/S)X300 x 110 x 2440 mm Pin type forks (H28-32XD/S)X1500mm integrated coil ramXHook type coil ram 356 x 1500 mmXPin type coil ram 356 x 1800 mmXPin type coil ram 356 x 1800 mmXTyre handler - TH25K164L integralXTyre handler - TH36K164L integralX	postitioning		Х
1 auxilfary functionXHook type dual function sideshift individual fork positioner with 1 auxiliary function - 300mm in-to-inXHook type dual function sideshift fork positioner carriageXHook type dual function sideshift fork positioner carriage - 0mm in-to-inXPin type carriage with integrated ram with +/- 250 mm sideshift; ram length 1500mm.X280 x 105 x 2440 mm Hook type forks (H25XD/S)X280 x 105 x 2440 mm Pin type forks (H25XD/S)X300 x 105 x 2440 mm Pin type forks (H28-32XD/S)X300 x 105 x 2440 mm Pin type forks (H28-32XD/S)X300 x 110 x 2440 mm Pin type forks (H28-32XD/S)X300 x 110 x 2440 mm Pin type forks (H28-32XD/S)X300 x 110 x 2440 mm Pin type forks (H28-32XD/S)X300 x 110 x 2440 mm Pin type forks (H28-32XD/S)X90 n till x 2440 mm Pin type forks (H28-32XD/S)X1500mm integrated coil ramXHook type coil ram 356 x 1500 mmXPin type coil ram 356 x 1500 mmXPin type coil ram 356 x 1800 mmXPin type coil ram 356 x 1800 mmXTyre handler - TH25K164L integralXTyre handler - TH36K164L integralX			Х
1 auxilfary function - 300mm in-to-inXHook type dual function sideshift fork positioner carriageXHook type dual function sideshift fork positioner carriage - 0mm in-to-inXPin type carriage with integrated ram with +/- 250 mm sideshift; ram length 1500mm.X280 x 105 x 2440 mm Hook type forks (H25XD/S)X280 x 105 x 2440 mm Pin type forks (H25XD/S)X300 x 105 x 2440 mm Pin type forks (H28-32XD/S)X300 x 105 x 2440 mm Pin type forks (H28-32XD/S)X300 x 105 x 2440 mm Pin type forks (H28-32XD/S)X300 x 110 x 2440 mm Pin type forks (H28-32XD/S)X300 x 110 x 2440 mm Pin type forks (H28-32XD/S)X300 x 110 x 2440 mm Pin type forks (H28-32XD/S)X300 x 110 x 2440 mm Pin type forks (H28-32XD/S)X1500mm integrated coil ramXHook type coil ram 356 x 1500 mmXPin type coil ram 356 x 1800 mmXPin type coil ram 356 x 1800 mmXYire handler - TH25K164L integralXTyre handler - TH36K164L integralX	1 auxiliary function		Х
Hook type dual function sideshift fork positioner carriage - 0mmXPin type carriage with integrated ram with +/- 250 mm sideshift; ram length 1500mm.X280 x 105 x 2440 mm Hook type forks (H25XD/S)X280 x 105 x 2440 mm Pin type forks (H25XD/S)X300 x 105 x 2440 mm Hook type forks (H28-32XD/S)X300 x 105 x 2440 mm Pin type forks (H28-32XD/S)X300 x 105 x 2440 mm Pin type forks (H28-32XD/S)X300 x 105 x 2440 mm Pin type forks (H28-32XD/S)X300 x 110 x 2440 mm Pin type forks (H28-32XD/S)X300 x 110 x 2440 mm Pin type forks (H28-32XD/S)X300 x 110 x 2440 mm Pin type forks (H28-32XD/S)X1500mm integrated coil ramXHook type coil ram 356 x 1500 mmXPin type coil ram 356 x 1800 mmXPin type coil ram 356 x 1800 mmXTyre handler - TH25K164L integralXTyre handler - TH36K164L integralX	1 auxiliary function - 300mm in-to-in		Х
in-to-inXPin type carriage with integrated ram with +/- 250 mm sideshift; ram length 1500mm.X280 x 105 x 2440 mm Hook type forks (H25XD/S)X280 x 105 x 2440 mm Pin type forks (H25XD/S)X300 x 105 x 2440 mm Pin type forks (H28-32XD/S)X300 x 105 x 2440 mm Hook type forks (H28-32XD/S)X300 x 105 x 2440 mm Pin type forks (H28-32XD/S)X300 x 110 x 2440 mm Hook type forks (H28-32XD/S)X300 x 110 x 2440 mm Pin type forks (H28-32XD/S)X300 x 110 x 2440 mm Pin type forks (H28-32XD/S)X1500mm integrated coil ramXHook type coil ram 356 x 1500 mmXPin type coil ram 356 x 1800 mmXPin type coil ram 356 x 1800 mmXTyre handler - TH25K164L integralXTyre handler - TH36K164L integralX	Hook type dual function sideshift fork positioner carriage	Х	
ram length 1500mm. X 280 x 105 x 2440 mm Hook type forks (H25XD/S) X 280 x 105 x 2440 mm Pin type forks (H25XD/S) X 300 x 105 x 2440 mm Hook type forks (H28-32XD/S) X 300 x 105 x 2440 mm Hook type forks (H28-32XD/S) X 300 x 105 x 2440 mm Hook type forks (H28-32XD/S) X 300 x 110 x 2440 mm Hook type forks (H28-32XD/S) X 300 x 110 x 2440 mm Pin type forks (H28-32XD/S) X 1500mm integrated coil ram X Hook type coil ram 356 x 1500 mm X Pin type coil ram 356 x 1800 mm X Pin type coil ram 356 x 1800 mm X Tyre handler - TH25K164L integral X Tyre handler - TH36K164L integral X			Х
280 x 105 x 2440 mm Pin type forks (H25XD/S) X 300 x 105 x 2440 mm Hook type forks (H28-32XD/S) X 300 x 105 x 2440 mm Pin type forks (H28-32XD/S) X 300 x 105 x 2440 mm Pin type forks (H28-32XD/S) X 300 x 110 x 2440 mm Hook type forks (H28-32XD/S) X 300 x 110 x 2440 mm Pin type forks (H28-32XD/S) X 300 x 110 x 2440 mm Pin type forks (H28-32XD/S) X 300 x 110 x 2440 mm Pin type forks (H28-32XD/S) X 1500mm integrated coil ram X Hook type coil ram 356 x 1500 mm X Pin type coil ram 356 x 1800 mm X Pin type coil ram 356 x 1800 mm X Tyre handler - TH25K164L integral X Tyre handler - TH36K164L integral X	in-to-in'		
300 x 105 x 2440 mm Hook type forks (H28-32XD/S) X 300 x 105 x 2440 mm Pin type forks (H28-32XD/S) X 300 x 110 x 2440 mm Pin type forks (H28-32XD/S) X 300 x 110 x 2440 mm Pin type forks (H28-32XD/S) X 300 x 110 x 2440 mm Pin type forks (H28-32XD/S) X 300 x 110 x 2440 mm Pin type forks (H28-32XD/S) X 1500mm integrated coil ram X Hook type coil ram 356 x 1500 mm X Hook type coil ram 356 x 1500 mm X Pin type coil ram 356 x 1500 mm X Pin type coil ram 356 x 1800 mm X Tyre handler - TH25K164L integral X Tyre handler - TH36K164L integral X	in-to-in Pin type carriage with integrated ram with +/- 250 mm sideshift; ram length 1500mm.		Х
300 x 105 x 2440 mm Pin type forks (H28-32XD/S) X 300 x 110 x 2440 mm Hook type forks (H28-32XD/S) X 300 x 110 x 2440 mm Pin type forks (H28-32XD/S) X 300 x 110 x 2440 mm Pin type forks (H28-32XD/S) X 1500mm integrated coil ram X Hook type coil ram 356 x 1500 mm X Pin type coil ram 356 x 1500 mm X Pin type coil ram 356 x 1500 mm X Tyre handler - TH25K164L integral X Tyre handler - TH36K164L integral X	in-to-in Pin type carriage with integrated ram with +/- 250 mm sideshift; ram length 1500mm. 280 x 105 x 2440 mm Hook type forks (H25XD/S)	Х	
300 x 110 x 2440 mm Hook type forks (H28-32XD/S) X 300 x 110 x 2440 mm Pin type forks (H28-32XD/S) X 1500mm integrated coil ram X Hook type coil ram 356 x 1500 mm X Hook type coil ram 356 x 1800 mm X Pin type coil ram 356 x 1500 mm X Pin type coil ram 356 x 1800 mm X Tyre handler - TH25K164L integral X Tyre handler - TH36K164L integral X	in-to-in Pin type carriage with integrated ram with +/- 250 mm sideshift; ram length 1500mm. 280 x 105 x 2440 mm Hook type forks (H25XD/S) 280 x 105 x 2440 mm Pin type forks (H25XD/S)		
300 x 110 x 2440 mm Pin type forks (H28-32XD/S)X1500mm integrated coil ramXHook type coil ram 356 x 1500 mmXHook type coil ram 356 x 1800 mmXPin type coil ram 356 x 1800 mmXPin type coil ram 356 x 1800 mmXTyre handler - TH25K164L integralXTyre handler - TH36K164L integralX	in-to-in ¹ Pin type carriage with integrated ram with +/- 250 mm sideshift; ram length 1500mm. 280 x 105 x 2440 mm Hook type forks (H25XD/S) 280 x 105 x 2440 mm Pin type forks (H25XD/S) 300 x 105 x 2440 mm Hook type forks (H28-32XD/S)		X
1500mm integrated coil ramXHook type coil ram 356 x 1500 mmXHook type coil ram 356 x 1800 mmXPin type coil ram 356 x 1500 mmXPin type coil ram 356 x 1800 mmXTyre handler - TH25K164L integralXTyre handler - TH36K164L integralX	in-to-in Pin type carriage with integrated ram with +/- 250 mm sideshift; ram length 1500mm. 280 x 105 x 2440 mm Hook type forks (H25XD/S) 280 x 105 x 2440 mm Pin type forks (H28-32XD/S) 300 x 105 x 2440 mm Pin type forks (H28-32XD/S) 300 x 105 x 2440 mm Pin type forks (H28-32XD/S)		X
Hook type coil ram 356 x 1500 mmXHook type coil ram 356 x 1800 mmXPin type coil ram 356 x 1500 mmXPin type coil ram 356 x 1800 mmXTyre handler - TH25K164L integralXTyre handler - TH36K164L integralX	in-to-in Pin type carriage with integrated ram with +/- 250 mm sideshift; ram length 1500mm. 280 x 105 x 2440 mm Hook type forks (H25XD/S) 280 x 105 x 2440 mm Pin type forks (H28-32XD/S) 300 x 105 x 2440 mm Pin type forks (H28-32XD/S) 300 x 110 x 2440 mm Hook type forks (H28-32XD/S)		X X X X
Hook type coil ram 356 x 1800 mmXPin type coil ram 356 x 1500 mmXPin type coil ram 356 x 1800 mmXTyre handler - TH25K164L integralXTyre handler - TH36K164L integralX	in-to-in Pin type carriage with integrated ram with +/- 250 mm sideshift; ram length 1500mm. 280 x 105 x 2440 mm Hook type forks (H25XD/S) 280 x 105 x 2440 mm Pin type forks (H25XD/S) 300 x 105 x 2440 mm Hook type forks (H28-32XD/S) 300 x 110 x 2440 mm Hook type forks (H28-32XD/S) 300 x 110 x 2440 mm Hook type forks (H28-32XD/S) 300 x 110 x 2440 mm Pin type forks (H28-32XD/S)		X X X X X
Pin type coil ram 356 x 1500 mm X Pin type coil ram 356 x 1800 mm X Tyre handler - TH25K164L integral X Tyre handler - TH36K164L integral X	in-to-in Pin type carriage with integrated ram with +/- 250 mm sideshift; ram length 1500mm. 280 x 105 x 2440 mm Hook type forks (H25XD/S) 280 x 105 x 2440 mm Pin type forks (H25XD/S) 300 x 105 x 2440 mm Hook type forks (H28-32XD/S) 300 x 110 x 2440 mm Pin type forks (H28-32XD/S) 300 x 110 x 2440 mm Hook type forks (H28-32XD/S) 300 x 110 x 2440 mm Pin type forks (H28-32XD/S) 1500mm integrated coil ram		X X X X X X
Pin type coil ram 356 x 1800 mm X Tyre handler - TH25K164L integral X Tyre handler - TH36K164L integral X	in-to-in Pin type carriage with integrated ram with +/- 250 mm sideshift; ram length 1500mm. 280 x 105 x 2440 mm Hook type forks (H25XD/S) 280 x 105 x 2440 mm Pin type forks (H25XD/S) 300 x 105 x 2440 mm Hook type forks (H28-32XD/S) 300 x 110 x 2440 mm Hook type forks (H28-32XD/S) 300 x 110 x 2440 mm Hook type forks (H28-32XD/S) 300 x 110 x 2440 mm Pin type forks (H28-32XD/S) 1500mm integrated coil ram Hook type coil ram 356 x 1500 mm		X X X X X X X X
Tyre handler - TH25K164L integral X Tyre handler - TH36K164L integral X	in-to-in Pin type carriage with integrated ram with +/- 250 mm sideshift; ram length 1500mm. 280 x 105 x 2440 mm Hook type forks (H25XD/S) 280 x 105 x 2440 mm Pin type forks (H25XD/S) 300 x 105 x 2440 mm Hook type forks (H28-32XD/S) 300 x 110 x 2440 mm Hook type forks (H28-32XD/S) 300 x 110 x 2440 mm Hook type forks (H28-32XD/S) 300 x 110 x 2440 mm Pin type forks (H28-32XD/S) 1500mm integrated coil ram Hook type coil ram 356 x 1500 mm Hook type coil ram 356 x 1800 mm		X X X X X X X X X
Tyre handler - TH36K164L integral X	in-to-in Pin type carriage with integrated ram with +/- 250 mm sideshift; ram length 1500mm. 280 x 105 x 2440 mm Hook type forks (H25XD/S) 280 x 105 x 2440 mm Pin type forks (H25XD/S) 300 x 105 x 2440 mm Hook type forks (H28-32XD/S) 300 x 105 x 2440 mm Hook type forks (H28-32XD/S) 300 x 110 x 2440 mm Hook type forks (H28-32XD/S) 300 x 110 x 2440 mm Pin type forks (H28-32XD/S) 300 x 110 x 2440 mm Pin type forks (H28-32XD/S) 1500mm integrated coil ram Hook type coil ram 356 x 1500 mm Pin type coil ram 356 x 1500 mm		X X X X X X X X X X
	in-to-in Pin type carriage with integrated ram with +/- 250 mm sideshift; ram length 1500mm. 280 x 105 x 2440 mm Hook type forks (H25XD/S) 280 x 105 x 2440 mm Pin type forks (H25XD/S) 300 x 105 x 2440 mm Hook type forks (H28-32XD/S) 300 x 110 x 2440 mm Hook type forks (H28-32XD/S) 300 x 110 x 2440 mm Hook type forks (H28-32XD/S) 300 x 110 x 2440 mm Pin type forks (H28-32XD/S) 300 x 110 x 2440 mm Pin type forks (H28-32XD/S) 1500mm integrated coil ram Hook type coil ram 356 x 1500 mm Pin type coil ram 356 x 1500 mm Pin type coil ram 356 x 1800 mm		X X X X X X X X X X X
Tyre handler - TH25K164L hang-on X	in-to-in Pin type carriage with integrated ram with +/- 250 mm sideshift; ram length 1500mm. 280 x 105 x 2440 mm Hook type forks (H25XD/S) 280 x 105 x 2440 mm Pin type forks (H25XD/S) 300 x 105 x 2440 mm Hook type forks (H28-32XD/S) 300 x 105 x 2440 mm Hook type forks (H28-32XD/S) 300 x 110 x 2440 mm Hook type forks (H28-32XD/S) 300 x 110 x 2440 mm Pin type forks (H28-32XD/S) 300 x 110 x 2440 mm Pin type forks (H28-32XD/S) 1500mm integrated coil ram Hook type coil ram 356 x 1500 mm Pin type coil ram 356 x 1500 mm Pin type coil ram 356 x 1800 mm Pin type coil ram 356 x 1800 mm Tyre handler - TH25K164L integral		X X X X X X X X X X X X
	in-to-in Pin type carriage with integrated ram with +/- 250 mm sideshift; ram length 1500mm. 280 x 105 x 2440 mm Hook type forks (H25XD/S) 280 x 105 x 2440 mm Pin type forks (H25XD/S) 300 x 105 x 2440 mm Hook type forks (H28-32XD/S) 300 x 105 x 2440 mm Hook type forks (H28-32XD/S) 300 x 110 x 2440 mm Hook type forks (H28-32XD/S) 300 x 110 x 2440 mm Pin type forks (H28-32XD/S) 300 x 110 x 2440 mm Pin type forks (H28-32XD/S) 1500mm integrated coil ram Hook type coil ram 356 x 1500 mm Pin type coil ram 356 x 1800 mm Pin type coil ram 356 x 1800 mm Tyre handler - TH25K164L integral Tyre handler - TH36K164L integral		X X X X X X X X X X X X X X X X

ERGONOMICS	STD	OPT
Open operating module as overhead guard	Х	
Enclosed operator cabin with heating		Х
Enclosed operator cabin with automatic climate control		Х
Manual cab tilt	Х	
Electrically powered cab tilt		Х
Diesel fueled cab heater		Х
H-type double blade wiper on front windscreen		Х
I-type single blade wiper on front windscreen	Х	
Heated rear window		Х
Heated top and rear window		Х
Heated top window		Х
Top window with armoured glass	Х	
Top window with armoured glass and additional steel bars		Х
50% Dark tinted top cabin window		Х
50% Dark tinted cabin windows - applied to doors, rear and		х
top windows		
Wire mesh operator guard		X
Vertical steel bar front screen guard		X
Plexiglass shield in front of front window		X
Armoured glass rain top		Х
Wire mesh installed on top of operator compartment		Х
2 sun visors for front window		Х
Top and rear screen roller sunshade		Х
Mechanical suspension cloth seat		Х
Mechanical suspension vinyl seat	Х	
Air suspension cloth seat		Х
Air suspension vinyl seat		Х
Deluxe air suspension cloth seat		Х
Deluxe air suspension heated cloth seat		Х
Deluxe air ride full suspension vinyl with high backrest seat		Х
Deluxe air suspension seat with cloth cover, heating and ventilation		х
High and adjustable seat backrest		Х
Leftside armrest on operator seat	Х	
Lateral sliding mechanism for operator seat		Х
Hi-vis red 2 point seat belt	Х	
Trainer seat with cloth cover and 2-point high-visibility seatbelt		Х
Steering wheel with spinner knob		Х
7" integrated performance display	Х	
Accessory mounting bracket on A-pillars		Х
Document holder		Х
Radio preparation with 2 speakers and antenna		Х
Bluetooth radio with 2 speaker and antenna		Х
Interior dome light	Х	
Reading light		Х
Recirculation fan		Х
Steer axle with wheel nut protection	Х	
VISIBILITY	STD	OPT
2 external mirrors on cab handrail mounted exterior wide angle mirrors		х
2 halogen drive lights, position and direction lights on front fender / 2 halogen work lights mast mounted / 2 halogen cab mounted rear / rear ward cluster with stop, tail, indicator & reverse lights inclusive hazard function	x	
2 Halogen drive lights, position and direction lights on front fender / 4 halogen work lights front cab mounted / 2 halogen rear cab mounted / rear ward cluster with stop, tail, indicator & reverse lights inclusive hazard function		x
Halogen four front cab / two rear / two front fenders / brake / tail / back-up lights		х
2 HP LED work lights on front mast with 2 on rear and front fenders / brake / tail / back-up lights		х
Rear mounted color camera with rear mounted LCD display		Х

FEATURES AND OPTIONS <




VISIBILITY (continued)	STD	OPT
Rear mounted color camera with front mounted LCD display		Х
2 HP LED work lights on front mast with 2 on rear and front fenders / brake / tail / back-up lights with turn signals		х
4 HP LED work lights on cab with 2 on rear and front fenders (LED) / brake / tail / back-up lights with turn signals		х
4 LED work lights cab mounted, 2 LED drive lights with position and direction front fender mounted, 2 LED work lights on rear of operator compartment / LED rear ward cluster with stop, tail, indicator & reverse lights		x
2 LED Work lights mast mounted, 2 LED drive lights with position and direction front fender mounted, 2 LED work lights on rear of operator compartment / LED rearward cluster with stop, tail, indicator & reverse lights		x
LED headlights, 2 front (mast mounted)		Х
OPERATION	STD	OPT
Air horn		Х
Electrical horn	Х	
Audible reverse alarm	Х	
Audible white noise reverse alarm		Х
Audible alarm - forward / reverse		Х
Amber strobe light - ignition activated	Х	
Blue LED spotlight - rear - reverse direction activation		Х
Forward camera mounted on outer mast		Х
Forward camera mounted on carriage		Х
Park brake - manual	Х	
Truck start – key switch with start button – without seatbelt interlock	х	
Truck start – key switch with start button and seatbelt interlock		х
Operator password in display - required for truck start		Х
Directional lever		Х
MONOTROL [™]		Х
Directional control on mini-levers	Х	
Directional control on joystick		Х
Automatic truck shutdown with timer		Х
Delayed engine shutdown for turbo cooldown		Х
Air-conditioning shut-off with open door		Х
Tyre pressure monitoring system		Х
Load weight indicator		Х
Power distribution panel with fuses partially replaced by electric circuit breakers		х
Rear axle load indicator		Х
Hydraulic load weighing system		Х
Rear radar object detection system		Х
Automatic fire suppression system		Х
2 front / 2 rear lifting eyes		Х
Greasing base truck		Х
Greasing hose towards top end mast		Х
Centralized greasing system top endmast		Х
Mud guards front and rear		Х
Lockable fuel cap		Х
Non-kockable fuel cap	Х	
Stainless steel strainer in fuel neck		Х
Hyster Tracker wireless monitoring	Х	
Hyster Tracker wireless access		Х
Hyster Tracker wireless verification		Х
DC/DC 24/12V converter with 1 power sockets and 2 USB outlets		х
DC/DC 24/12V converter with 2 power sockets and 2 USB outlets		х
Jump start connector to battery with NATO connector		Х
Engine block heater 230V		Х
Hydraulic temperature protection		Х

APPEARANCE	STD	OPT
Hyster yellow paint base truck	Х	
Replace yellow with 1 colour		Х
Replace yellow with 2 colours (mast, cabin and wheels not included)		х
Outside of cab painted special color		X
Complete cab painted special colour		Х
Wheel rim side view painted same colour as base truck		Х
Counterweight hazard warning stripes		Х
SUPPLEMENTAL	STD	OPT
Literature pack		Х
CE certification		Х
24 months / 4000 hours extended warranty		
12 months / 2,000 hours manufacturers warranty		Х

*Standard or optional in selected markets or models. Other options available through Special Products Engineering Department (SPED). Contact Hyster for details.





3.100 MM WIDE STANDARD CARRIAGE - PIN TYPE FORKS



Ś



10




FRONT END EQUIPMENT <

3.100 MM WIDE SIDE SHIFT FRAME CARRIAGE - PIN TYPE FORKS







3.200 MM WIDE MULTI PURPOSE DUAL FUNCTION CARRIAGE WITH SIDE SHIFT AND Fork Positioning – Individual Fork Control – Hook Type Forks



3.040 MM WIDE HOOK TYPE MOUNT DUAL FUNCTION CARRIAGE WITH SIDE SHIFT And Fork Positioning – individual fork control – hook type forks







STRONG PARTNERS. TOUGH TRUCKS."

Hyster supplies a complete range of warehouse equipment, IC and electric counterbalanced trucks, container handlers and reach stackers. Hyster is committed to being much more than a lift truck supplier.

Our aim is to offer a complete partnership capable of responding to the full spectrum of material handling issues: Whether you need professional consultancy on your fleet management, fully qualified service support, or reliable parts supply, you can depend on Hyster.

Our network of highly trained dealers provides expert, responsive local support. They can offer cost-effective finance packages and introduce effectively managed maintenance programmes to ensure that you get the best possible value. Our business is dealing with your material handling needs so you can focus on the success of your business today and in the future.





Ŵ

www.hyster.eu

HYSTER EUROPE

Centennial House, Frimley Business Park, Frimley, Surrey, GU16 7SG, England. Tel: +44 (0) 1276 538500

/HysterEurope

@HysterEurope

/HysterEurope



HYSTER-YALE UK LIMITED trading as Hyster Europe. Registered Address: Centennial House, Building 4.5, Frimley Business Park, Frimley, Surrey GU16 7SG, United Kingdom. Registered in England and Wales. Company Registration Number: 02636775.

infoeurope@hyster.com

©2020HYSTER-YALE UK LIMITED, all rights reserved. HYSTER, and STRONG PARTNERS. TOUGH TRUCKS. are trademarks of HYSTER-YALE Group, Inc. Hyster products are subject to change without notice. Forklift trucks illustrated may feature optional equipment.